

BOUTIQUE LOFT SPACE

BETWEEN SPRING & BROOME

ENTIRE 2^{ND} FLOOR — 6,400 RSF ENTIRE 4^{TH} FLOOR — 6,400 RSF

SPACE FEATURES:

PLUG N PLAY - COMPLETELY WIRED • SUPERIOR FINISHES • 60 FEET OF FOOTAGE
OVERSIZED FRONT & BACK WINDOWS • 24/7 ACCESS • VIDEO INTERCOM/KEY FOB ENTRY
MODERNIZED PASSENGER & FREIGHT ELEVATOR














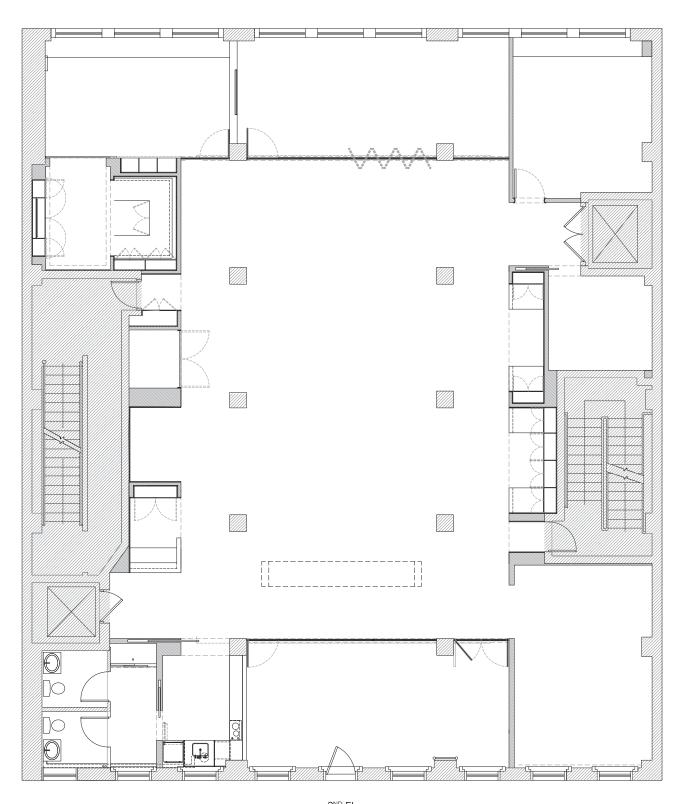












2ND FL FLOOR PLAN



